

Electric - Qmax 50 m³/h - 833 l/min (220 USgpm) - Hmax 38 m (124 ft) Code 8381064023



Product Data Suction port Threaded - 2" ISO 228 (BSP) Delivery port Threaded - 2" ISO 228 (BSP) Qmax 50 m³/h - 833 l/min (220 USgpm) Hmax 38 m (124 ft) Solids handling 15 mm (0.6 ") Motor power 5,5 kW - 7,5 HP Motor type **IEC** standard Winding for inverters **Cast iron frame** Motor brand WEG W22 Premium Weight 125 kg

Indicative picture of the product

Close-coupled self-priming centrifugal pump with electric motor

Characteristics

The J series self-priming centrifugal pumps are used in applications where a rapid priming capacity is required from demanding suction heights combined with the ability to transfer and manage polluted fluids, dirty and abrasives with suspended large diameter solids. The system is based on an inspectable pump casing which also acts as a water tank allowing a first quick priming without auxiliary systems, simplifying management of the system and reducing the time for maintenance. Within the physically permitted suction height limits, J pumps are a more comfortable and reliable solution than submersible pumps and vertical submersed impeller pumps.

Benefits

1) Rapid self-priming Without foot valve up to a height of 7.5 m (24.5 ft)

2) High resistance To abrasive liquids which are turbid and sandy

3) Semi-open impeller High thickness casting impact resistant

4) Wear plate Easily replaceable stainless steel wear plate, front to the impeller

5) Easy maintenance Removable front cover for direct access to the impeller

Applications

Industry:

clean, dirty, sandy, muddy, neutral, alkaline, acidic liquids; low viscous petroleum products, solvents even if dirty; milk of lime, caustic soda; washing, cooling, recirculation, smoke scrubbing.

Treatment:

pumping polluted corrosive wastewater containing sand, mud or solids in suspension; dosing neutralizing liquids; pumping out settled sludge.

Naval:

loading and unloading; bilge pumping; washing, firefighting, stripping, sanitary duty and circulation.

Agriculture:

surface irrigation; liquid manure oxygenation; transfer and spraying liquid manure or fertilizers; distribution of liquid animal feed; transfer of wine must; washing.

Varisco S.r.I. has certified its Quality, Environment and Safety Management System in accordance with the requirements of the international standard ISO 9001-14001-45001, recognized by the Lloyd Register.

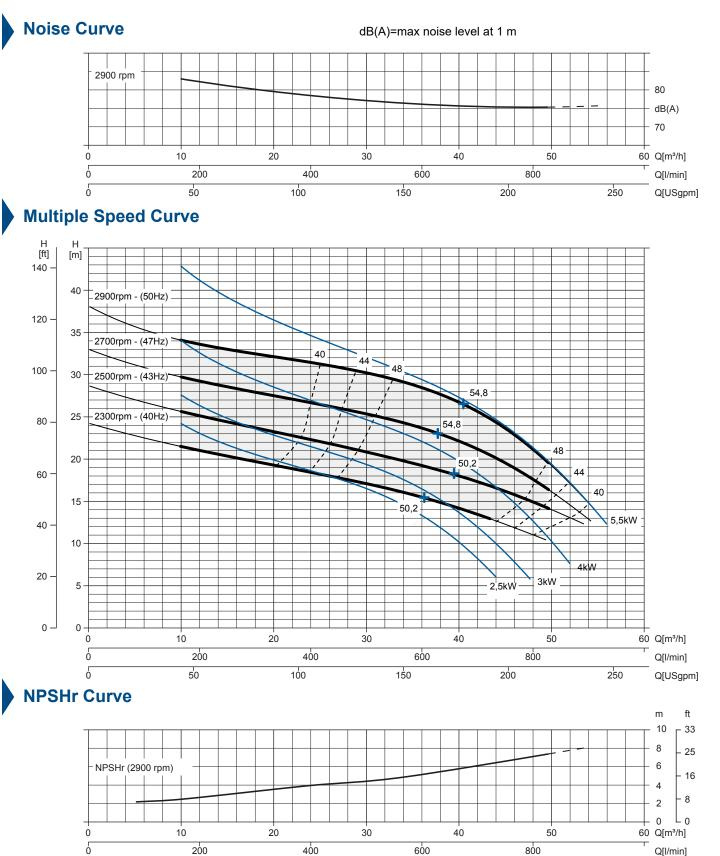
Data sheet: code 8381064023 © Varisco S.r.l. 2021

www.varisco.it

PERFORMANCE CURVES



Test according to UNI EN ISO 9906 standard - level 2B Test liquid: clean water, density 1.000 kg/m³ Spherical solids handling: D.15 mm (0.6 ") Priming time (2.900 rpm): **26s from 1,5 m (5 ft)** Installed power: **5,5 kW - 7,5 HP (2900 rpm)**



50

100

150

200

ΰ

www.varisco.it

250

Q[USgpm]



TECHNICAL DATA

Pump

Pump model	J 2-180 F10			
Qmax [2,900 rpm]	50 m³/h - 833 l/min (220 USgpm)			
Hmax [2,900 rpm]	38 m (124 ft)			
Suction port	Threaded - 2" ISO 228 (BSP)			
Delivery port	Threaded - 2" ISO 228 (BSP)			
Impeller type	Semi-open, 4 vanes			
Solids handling	15 mm (0.6 ")			
Casing	cast iron EN 1561 EN-GJL-200			
Impeller	stainless steel inox ASTM A351 CF3M			
Wear plate	stainless steel ASTM A351 CF3M			
Non-return valve	Check-valve, FKM			
Shaft	Stainless steel SAF 2205			
Mechanical seal	Silicon carbide / Silicon carbide			
Elastomers	FKM			
Lubrication	Grease			

Motor

Mains supply (Three-phase)	380 VD/660 VY ± 5%	400 VD/690 VY ± 10%	415 VD ± 5%	
Frequency (Nominal speed)	50 Hz ± 3% / 2.900 rpm			
Absorbed current	10,5/6,06 A	10,2/5,93 A	10,6/6,11 A	
Starting Current Is/In	7.3	8	7.9	
Efficiency (100%)	89,2% (IE3)	89,2% (IE3)	89,2% (IE3)	
Model	WEG W22 Premium			
Standards		IEC 60034-1		
Construction		cast iron, TEFC		
Mounting arrangement	IM 2001 B35			
No. poles	2			
Rated power	5,5 kW - 7,5 HP			
Degree of protection		IP55		
Markings	CE, UL, CSA, EAC			
Insulation class/Temperature	F/80°K			
Duty type	Variabl	Continuous - S1 e - suitable for inverter use (30-50	Hz)	
Temperature sensors		PTC, available as option		

Arrangement

•••••••••••••••••••••••••••••••••••••••	
Model	Close-coupled N
Dimensions	382 x 866 x 483 mm (15 x 34 x 19")
Coating	Polyurethane enamel, average thickness of 100 µm
Color	RAL 5010 blue (standard)
Features	Close-coupled with rigid coupling "N"
Height connection	0,3 mm (13")

Optionals

Flanged ports DN50 PN16 EN1092-1 Type B	cod. 10042790
Flanged ports 2" ANSI B16.1 Class 125 R.F.	cod. 10042826
Automatic mechanical seal greaser	cod. 10008316
Integrated VSD motor inverter	Available by 2021

Weight

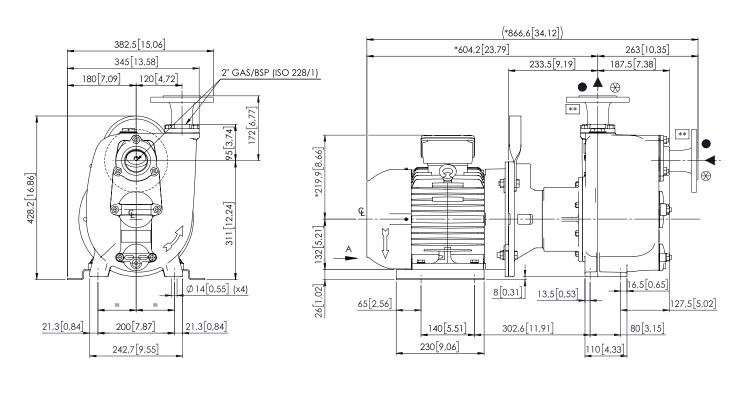
Net weight		

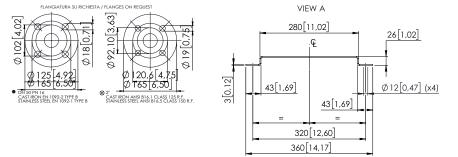
125 kg



DIMENSIONS

mm [in]





PACKAGING DIMENSIONS

Dimensions

JE 2-180 F10 NT20 (L x W x H mm) Gross weight (pump + packing)

